# **CV3000 Series Check Valves**

### **Features**

- Positive, bubble-tight shutoff against reverse flow provided by soft seals
- Low pressure drop in free flow direction
- Equally effective in high and low pressure systems
- · High pressure increases sealing efficiency
- Attitude insensitive
- · Broad fluid compatibility
- · Easily maintained, replace soft goods only
- Durable seat and poppet design reduces wear
- · High impact and chatter resistant

# **Specifications**

Fluids Gases and liquids
Operating pressure (brass) 0 to 2000 psi
Operating pressure (stainless) 0 psi to 3000 psi
Proof pressure 1½ times operating
Cracking pressure 0.5 to 1 psi standard (others available)



### **Materials of Construction**

Body Brass or stainless steelPoppet Brass or stainless steel

• Springs 304 stainless steel

• Seat retainer Brass or stainless steel

Seals Viton® (others available)

Viton® is a registered trademark of DuPont Dow Elastomers

# **Applications**

Temperature range

Self- and full-service car wash systems • High pressure sprayers and washers • Anti-siphon and freeze control Systems with fixed pump pressure • Maintain back pressure or pilot pressure on electric or other valves upstream • Test systems • Analytical instrumentation • Aerospace ground support • Hydraulic power units

-20° F to +250° F

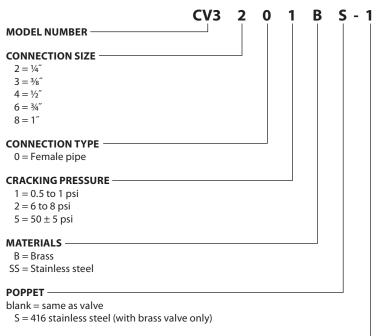






# **CV3000 Series Check Valves**

# **Ordering Information**

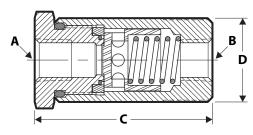


#### O-RING MATERIAL

### (OPERATING TEMPERATURE RANGE)

- 1 = Viton<sup>®</sup> (-20° to +250° F)
- $2 = Buna N (-65^{\circ} to +250^{\circ} F)$
- $3 = EPR (-65^{\circ} to +300^{\circ} F)$
- $4 = Teflon^{\circ} (-100^{\circ} F to +500^{\circ} F)$

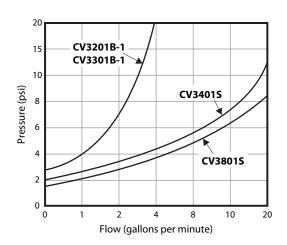
### **Dimensions**



<b>A</b> inlet	<b>B</b> outlet	<b>C</b> length	<b>D</b> diam.	weight (lbs)
1/4″	1/4″	2.25″	1.1″	0.5
3/8″	3/8″	2.25″	1.1″	0.5
1/2″	1/2″	2.6″	1.5″	0.6
3/8″	3/8″	3.4″	2″	1.0
1″	1″	4″	2.8″	1.5″

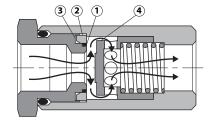
### Flow vs Pressure

water @ 70° F



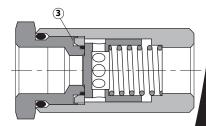
### **Check Valve Operation**

# Flowing



O-ring 1 is out of the fluid flow path. Elasticity or O-ring keeps sleeve 2 from metal-to-metal contact at point 3. When valve begins to close, metal poppet 4 makes initial contact with metal sleeve. O-ring is protected from impact of initial valve closing.

# Closed



As reverse pressure increases, sleeve is forced against O-ring until space at point **3** is closed. In this position, sleeve has displaced O-ring and O-ring is forced against flat valve poppet to effect bubble-tight seal.



U.S. Para Plate • 2301 Wardlow Circle • Corona, California 92880

Tel: 951-270-6200 • Fax: 951-270-6201 • www.usparaplate.com